# Syntax for dummies How to read (and draw) syntactic trees

## Roberta D'Alessandro

**Utrecht University, UiL-OTS** 

September 2019

#### A word of introduction to these notes

I am a syntactician. Every time I say to students or to colleagues what I do, I get a reaction that is not neutral. People have very clear ideas about generative grammar: they are either for it, they like it, they love it, or they are against it with all their hearts. They hate it, they mock it, they would rather it not existed.

One thing that I have noticed recently is that, in typological papers, linguists very rarely, if not never, refer to generative literature. The take seems to be that generativists work on English, and there's no need to read anything they write as we know the data by now. There's nothing more wrong than that. In the last fifty years or more, generativists have systematically worked on the documentation and description of "exotic" languages and local varieties. Comparative syntax is a field of study for generativists, and of course if you want to analyze a language you must describe it first. Many generativists have learnt to do fieldwork, they have described phenomena in obscure languages, but all this work goes unseen in the eyes of those who document and describe languages for a living.

The same holds for students: if you ask them to read a syntax paper and they are not studying syntax at an advanced level they frown, they don't understand (they say). In these last years, I have often taught linguistic courses for non-generativists. Especially at summer schools, I have often come across very motivated and brilliant students who, at some point, would tell me: I don't know anything about generative grammar. I hope I can still follow your course.

Much to my amusement (and joy), it has also happened to me quite regularly that, at the end of these courses, I would get the same students telling me 'Oh! It was easy! I thought it was extremely complicated, and every time I tried to read something generative I got stuck after two sentence, because of your "terminology".

It has also often happened that my classes, quite small at the start, would grow through the week(s), to get more and more students, through word of mouth: students would tell other students that it's not that difficult to understand this generative stuff, and that in fact it is fun.

I have asked myself the reason of so much resistance, many times, and the answer I have come up with can be summarized like this: Generativists have made very little effort to reach out and be understood by other subfields; generative syntax has a level of sofistication which makes it difficult to read "intuitively", without training.

I think the times of the unpleasant fights between subfields are over, or at least I hope so. The problem of sofistication and specialized lexicon still exists though. So I thought: why not spend the Christmas holidays writing something which might be of help for students as well as colleagues who would like to know more but have no time or patience to take an introductory book and read it back to front?

So here we are: this is a little guide, for people who want to be able to grasp a little bit of the concepts behind the syntactic trees, and be able to decipher them without too much effort.

These notes (in progress) are for those who would like to know more or less how to read a tree, what the difference is between v and V, what the difference is between an X" and an XP (hint: there's no difference!), what the difference between a head and a phrase is, and what these funny trees with Vs and Ts and Cs are. What do you mean by movement? What are these phi features then?

Also, notations and concepts have evolved a lot during the 50 years of generative grammar: I'll try to tell you what you should pay attention to, when you hear a concept.

What you will NOT find here is the discussion on innateness, UG, parameters (if not in a very intuitive way to explain things), Plato's problem, evolution, and all the stuff that serves as a "philosophical" background to the system.

You will not become a syntactician by reading these 20+ pages; many things will be oversimplified, so I beg my fellow syntacticians not to get upset if/when they read these notes. This is what I usually give my students who have never had syntax as a 2-minute crash course in syntax. A guide to reading (and perhaps drawing) trees. Some kind of little light in the dark path of syntactic theorizing. Because syntax, you know, is a lot of fun!

Here we go!

## 1. What is a tree?

A **tree** is a diagram, representing the structure of a clause and the relationship between the elements in it.

A tree usually contains a VERB PHRASE (VP), a TENSE PHRASE (TP) and a COMPLEMENTIZER PHRASE (CP). These are PHRASES (that's what the P stands for!) that represent the components of a clause.

A VP is the verb phrase (\*see VP\*), representing the verb and its arguments; a TP (\*see TP) is the Tense phrase, more or less representing verbal inflection (present tense, imperfective, etc); a CP (\*see CP\*) contains information on the clause type: whether it is an interrogative or a declarative, whether it is a main clause or an embedded clause.

You can imagine a tree like having three "domains": the verbal domain, the inflectional domain, the illocutionary domain.

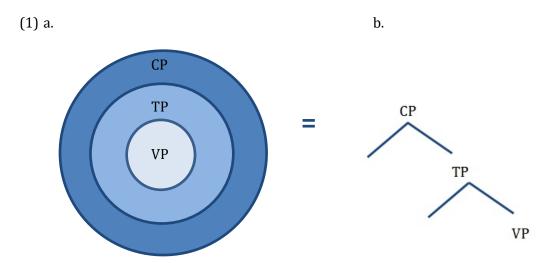
A tree usually represents a sentence. A sentence is also a phrase in its own right!

# 1.1 How you build a tree

We build a sentence starting from the verb. Then you add the arguments to the verb, and you have created the **VP**, which means **VERB PHRASE**.

You then add the information on tense, aspect, mood to the verb. This information is contained in the **TP** (**TENSE PHRASE**). Finally, you add information on the illocutionary force of the sentence (declarative, interrogative, etc). And you do this in the **CP** (**COMPLEMENTIZER PHRASE**). And you're done!

(1a) and (1b) represent the same concept:



The diagram in (1s) suggests that one phrase includes the others: the CP includes the TP and the VP; the TP includes the VP. That is in fact the case. The CP usually indicates the whole sentence (or the whole clause), and is composed by the verb and its arguments, the tense-aspectual specification, and the information about the kind of sentence.

You are basically done! This is all there is in this mysterious tree diagrams! They are nothing else then some abstract representation of a sentence.

One thing you might wish to know is that tree diagrams (or sentence diagrams) are sometimes represented with brackets. The tree in 0 can be also represented as (2):

Please observe that the phrases are indicated right after the left parenthesis, and below. This is a convention, which will help you understand what you are reading (and drawing).

(2), (3) and (3) are equivalent. So let's now have a look at these phrases!

# 2 What is a phrase?

Wait a minute! Before looking into these VP, TP, CP objects, we should have a quick word on how *all* phrases are built. A phrase is a set of syntactic elements that are bound together by some sort of relation. Intuitively, if we look at a sentence like (4), we know which words belong together and which are a bit more "distant" from each other:

(4) John's sister works very hard

We know, we don't know why but we do know, that some words in these sentence belong together more than others. For instance, if we had to read the sentence in bits, we would probably put the pause after *sister* and after *works*.

So we know, intuitively, that the "components" of this sentence are:

(5) a. [John's sister]

b. [works]

c. [very hard]

a, b, and c are called **CONSTITUENTS** of a sentence. There are tests to identify them, but for them you'll have to grab an intro to syntax book. I just want you to know, roughly, what a constituent is, when you hear it.

*Are constituents phrases*? That's a less straightforward question than we are prepared to answer here. Just so you know, verbs are sometimes problematic. But for now: these constituents are phrases, yes.

Hey, but what is the CP/TP/VP here? Is *John's sister* a CP, *works* a TP, and *very hard* a VP? NOT AT ALL! Be just a little patient, and all will fall into place. This is what they are:

(6) a. [John's sister] [Noun Phrase]

b. [works] [Verb Phrase] [VP! We know it!]

c. [very hard] [Adverbial Phrase]

How do we put them together into something that looks like (1)? Be patient, or if you can't wait, move to Section 3 (From phrases to sentences).

Let's start with *John's sister*. I wrote above that that's a Noun Phrase. Why is that? That's because the main element in the phrase is *sister*, and *sister* is a noun. How do we know that the main element is *sister* and not *John*? Because, for instance, we know that it's the *sister* who *works*, not *John. Sister* agrees with the verb because it is the most important element in the phrase *John's sister*.

Or, if you prefer, *John's sister* is a kind of *sister*, not a kind of *John. Very hard* is a kind of *hard*, not a kind of *very.* 

So here we go: the most important element in a phrase is the **HEAD**.

The head is what gives the CATEGORY to the phrase, for instance N (noun), V (verb), Adv (adverb), T (tense), C (complementizer), D (determiner), Q (quantifier), and so on.

We indicate a generic phrase as XP. XP is a phrase, with category X (so, any category).

**IT IS NOT POSSIBLE TO HAVE A PHRASE WITHOUT A HEAD,** so the very first thing you should look for when you see/draw a tree is heads. Remember: if you are drawing an XP and you forget to have the X, that's a mistake.

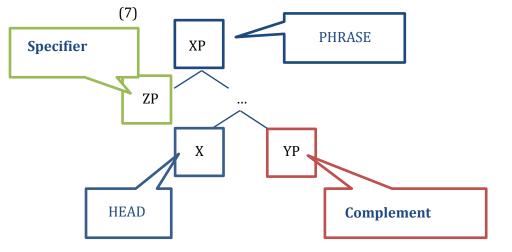
So, when drawing a tree, please start from the head.

When drawing a clause, **please start from the V**.

# 2.1 The internal structure of a phrase

We know that a phrase must have a head. Without a head, a phrase has no category, so other elements in the clause can't see it. So please remember to always look for the head first!

A phrase contains also other elements. If you remember the diagram in (1), you will remember that a phrase can contain other phrases. There is a very specific way in which phrases are organized. Phrases are usually represented like this:



One thing you need to bear in mind is that both the **COMPLEMENT** and the **SPECIFIER** of a phrase are phrases themselves. There is ONLY ONE head in a phrase, and that is the element that gives the category to the phrase. Imagine how confusing it would be if every phrase had to decide which category it would be, should there be more than one head!

Don't get confused! Every phrase has a head. Specifiers and complements are phrases themselves, which means that they also have their own heads. The head of the complementizer YP will be Y; the head of the specifier ZP will be Z.

The only element that MUST be present in a phrase is the head; there can very well be phrases without specifiers and without complements. For instance, the name John is an NP (or a DP, see Section 8 NP or DP?) which only has a head.

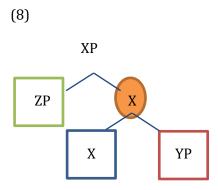
Why do you build the phrase like that? Why is the specifier there and the complement there? You will need to trust me on this, or go to an intro to syntax. This is just so you can recognize them.

What about the **NODE** (this is the way we call the points in the tree where branches meet, or their ends) which is indicated as ...?

#### 2.2 A note on the bar level

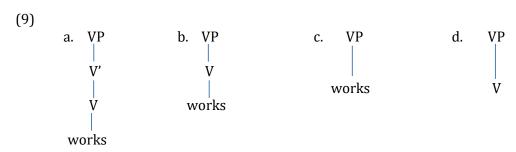
You will have heard that this "intermediate level" is called bar-level, and that we usually indicate it as X' (read X-BAR). Actually, there is no evidence for the existence of a bar-level. The X' is a tricky constituent, which is not a phrase. Remember the question above, in 2, "are constituent phrases?". Well, X' is usually a constituent, but not necessarily a phrase. It's a kind of hybrid we used to believe existed in phrases, but we don't really believe in anymore.

So what do we do with it? Well, many syntacticians keep using this notation just to mark the category, and that this is the constituent of the head + the complement, but you should bear in mind that this "level" does not have any special status. You can also just indicate this level with the category of the head, like this:



That's the notation which is mostly preferred nowadays, by those who work in the Minimalist framework, but please don't get confused. The "intermediate" X, the X with a circle around it, is not the head!

On the tree, you will see that sometimes I use the "categorial label" of the head, like T, V, C, and sometimes the word. Regarding this, there have been a lot of changes during the years. In the Government & Binding era, started with Chomsky (1981) (the so-called Pisa Lectures), when also the bar level mentioned above was in use, the representation of, say, V, was something like. (9a). (9b) started getting used when the X' level was abandoned. (9c) was mainly used in early Minimalism, when derivations were made directly with morphemes. Nowadays, we usually work with (9d), i.e. with features as nodes.



If you are reading these notes, you should really not worry about which of the four you should use. Just pick one and stick to it, and it will be fine.

# 3 From phrases to sentences

In section 1, I told you that a sentence is a VP-TP-CP diagram. Then we looked at example (4) and we could only find the VP. There was no way we could map directly sentence (4) into the diagram in (1).

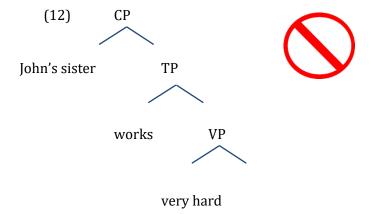
Recall the sentence:

(10) John's sister works very hard

This was the set of constituents:

(11) a. [John's sister] [Noun Phrase]
b. [works] [Verb Phrase] [VP! We know it!]
c. [very hard] [Adverbial Phrase]

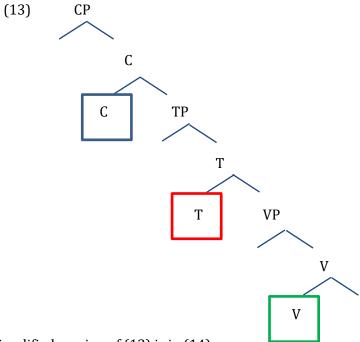
and now remember the question: Is [John's sister] a CP, [works] a TP, and [very hard] a VP? In other words, does the tree look like this?



You should know the answer by now, and the answer is **NO** (faints).

Why is this tree so very wrong that you could give a syntactician a heart attack if they saw it? For many reasons.

First, let us draw the tree of a sentence more properly, indicating the heads (in the squares):



A simplified version of (13) is in (14):

(14)

C TP

T VP

Remember that all phrases MUST have a head. We do not see the internal structure of these phrases, but we do see their heads.

Now, if we put (14) next to (10) we get:

i. John's sister is a C ii. works is a T iii. very hard is a V

i. and iii. are so wrong that they couldn't be more wrong if they tried hard. *John's sister* does not look remotely close to what could be an indicator of illocutionary force, like a complementizer (*that*), or some question marker. In the same way, *very hard* is in no way a verb.

Plus, i. and iii. are phrases. Heads are usually one element, because as we said they give the category to the entire phrase, and we need to know what this category is. ii. is a little trickier. *Works* is a verb but it is also tensed, so it could be in T (in fact, in many languages, like all the Romance languages, the finite verb is on the T head). In English, we know

that the finite verb is not in T though (you'll have to trust me on this for now, or skip to Section 3.1.2 The verb).

So how do we get from (11) to (14)?

## 3.1 How to build a sentence

Let's take our sentence again:

(15) a. [John's sister] [Noun Phrase]

b. [works] [Verb Phrase] [VP! We know it!]

c. [very hard] [Adverbial Phrase]

We want to map it into a VP-TP-CP structure.

The first thing we need to know is where we put the subject. The subject is usually located in the specifier of T. The subject is always a noun phrase (or a determiner phrase – see Section 8 DP or NP), and as such it cannot be a head. It is in the specifier of T. Intuitively, this is because the subject determines verb agreement. Verb agreement is on the T head, so the subject, in its specifier, is close enough to T to be able to "see" it and determine agreement.

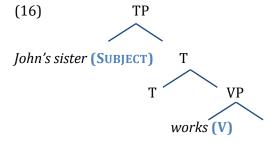
This idea of having elements very close to each other, and more precisely one in the specifier of the other, to have them agree or see each other, is a long standing one, which originated with Kayne (1989) and is still highly debated. The relation between a head and its specifier is usually called SPEC-HEAD relation, and is a very strong one. We will not go into details. As usual, a good intro book will tell you more.

The verb will be in V (or in T, in Romance for instance). The object of a transitive verb in the complement position. Nothing more (maybe).

#### 3.1.1 The subject

The **SUBJECT** is in **SPEC**, **T** (or, in another, a bit more old-fashioned notation, **SPEC**, **TP**). The verb is in V in English, while it moves to T in Romance (see Section 9 What is movement?).

So we can start by drawing at least a bit of the tree:



Wait a minute! – you will say. You told us that the verb and its arguments are found in the VP! And now you are telling us that the subject is in spec, T.

Very good! You're paying attention. You'll have to wait a bit, until we talk about \*movement\* to understand this. A little spoiler: the subject \*is\* in the VP, but then it moves to spec,T. More, later.

See also Section 4 The verb and its arguments for different kinds of subjects.

#### **3.1.2** The verb

The finite verb in English is in V. In Romance, it is in T. How do we know? In short, a linguist called Pollock observed, in 1989, the difference in the mutual position of the adverb with respect to the verb in English and French. The sentences he used are (17) and (18):

- (17) French (Pollock 1989:367)

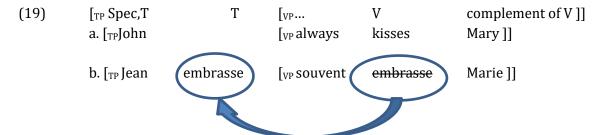
  Jean embrasse souvent Marie

  John kisses often Mary

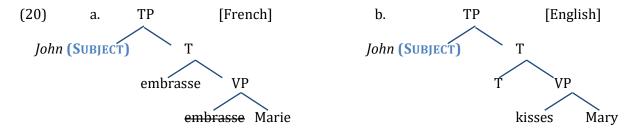
  ' John often kisses Mary'
- (18) John often kisses Mary

If you look at the GLOSSES, which are the word-by-word translations, of sentence (17), you can observe, like Pollock, that the verb follows the verb in French. In English, it precedes it. There were a lot of intermediate steps to get to this final formulation, but the conclusion is that the verb MOVES across the adverb in French (and in the rest of Romance) while it stays put in V in English (for more details, have a look at Pollock 1989).

So here's what happens. Adverbs are like stones: they don't move. Other elements move around them. *Often* and *souvent* occupy the same position (how do we know? There is a very thorough study, by Cinque 1999, showing that adverbs have all the same order and occupy the same position across languages. Have a look at it. It's a great book!). Going back to out sentences, here's what happens:



Translating this into a tree is quite straightforward:



Going back to our original sentence, we now know the position of two of the three constituents. The subject *John's sister* is in Spec, T. The verb is in V. Where is *very often*? We will turn to that a

bit further on, in the section \*What is an adjunct\*? For the moment, suffice it to say that *very often* is NOT in the complement position of the verb, as it is not the object of the verb. It is just an adverbial! Let us now have a brief look at the verb and its arguments.

# 4 The verb and its arguments

We started this guide by saying that the VP is the phrase containing the verb and its arguments. The direct object of a transitive verb is always the complement of the verb, and we find it in complement, V position. Very straightforward.

We have also seen that the subject is in Spec,T; in fact, the subject starts out in the VP (but see later on the paragraph \*what is v\*?), and more precisely in spec, V (or, to be really accurate, in the specifier of v, little v, about which we will talk later). You need to beware, though, because not all verbs are equal, and therefore not all subjects are equal.

## 4.1.1 Different kinds of verbs, different positions for subjects

Transitive verbs are those verbs that have a subject and an object. The object, as we saw, is the complement of the V; the subject is its specifier (more or less, but see next section).

There is a class of verbs, though, called **UNACCUSATIVES**, whose subject is not in spec position, but in complement position. These are intransitive verbs of change of state, movement, etc. If you want a fast way to recognize them: if you speak a language with HAVE-BE auxiliary selection, unaccusatives are the verbs that take BE.

Now, unaccusatives, like *die*, *become*, *grow* and *sink* have their subject in object position. That's because the subject is some sort of **UNDERGOER**, or **THEME**. It is for sure not an **AGENT**. Undergoer, agent, patient, theme, etc are usually called **THETA-ROLES**. We will not go into this here. What you need to pay attention to is that sometimes the subject is in object position. Be especially careful with verbs of movement (or of motion) that are usually unaccusatives but feel like they have an agent. *Go*, *arrive*, *come*, etc, have their subject in complement position.

There is a third class of verbs, that are also intransitives, but do not belong to the unaccusative class. In Romance, their auxiliary is HAVE. These are verbs like *work*, *sleep*, *dream*, etc. Their subject, like that of transitive verbs, is in spec, V. Or, rather, in spec, v

#### **4.1.2** What is v?

Ok, it's time to reveal to you that the position of the subject is in fact spec, v. v (little v) is a head that has the VP as its complement. It looks like this:

(SUBJECT) V
V
V
(OBJECT)

The subject of a transitive or of an unergative verb is in the specifier of *v*. *v* was originally introduced as a transitivity head, precisely a head in the specifier of which the **EXTERNAL ARGUMENT** (which is the subject) would be located. It then changed its mission several times. Originally it was therefore absent from unaccusatives (that do not express transitivity).

Nowadays, you can find it in transitive as well as in intransitive verbs. In unaccusative verbs, v is often considered defective. This is not so important here. You should consider the vP as some sort of extended V. The phrase that contains the verb and its arguments is the vP.

One more thing on the external argument: it is called external because it does not belong into the VP. There was a long debate in the '80s about whether the subject of transitive verbs is VP-internal or external. The debate is referred to as the VP-internal subject hypothesis. The  $\nu$  introducing the external argument was proposed by Kratzer (1996). Nowadays, there is consensus on the fact that the subject of transitive/unergative verbs is external.

If you want to understand the intuition behind this subject-object asymmetry, and why the object is closer to the verb than the subject, you can consider some observations made by Marantz (1991). One of them: you need to know what the object is in order to determine what kind of agent you will have. Take for instance the verb *kick*. You can have different objects for it: if your object is *ball*, the subject of *kick the ball* will be an agent. If your object is *bucket*, the subject of *kick the bucket* will be an experiencer. Something similar holds for Italian, with the verb *mangiare* ('eat'). If the object is *pizza*, then your subject will be a pizza-eating agent. If the object is *foglia* ('leave') then your subject will be an experiencer, since *mangiare la foglia* means something like "wake up and smell the coffee".

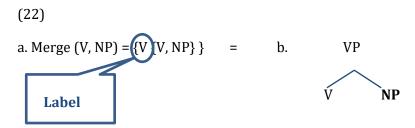
To sum up: the subject of transitive/unergative verbs is in spec, v. It then ends up (via movement) in Spec, T (see Section 9 What is movement?). It is called external argument. The subject of unaccusative verbs occupies instead the same position as objects, i.e. the complement of V. Also that subject usually moves to Spec,T (but sometimes just stays put, or, in technical terms, remains IN SITU. It depends on the kind of sentence).

Remember: the object of a transitive verb is the complement (see (7)). Occasionally, the subject can also be in complement position (when the verb is unaccusative, for instance). **Nothing else** can. So: no adverbs, no prepositional phrases, no modifiers of any sort. These are called **ADJUNCTS**, and have a special position in the tree (for now, forget about them).

# 5 What is Merge?

So far, we have been talking about "positions in the tree", for the sake of simplicity. There was a time in which generativists thought that a tree like (8), including the X', was innate, and part of **UG (UNIVERSAL GRAMMAR**, which is something we will not discuss here). We know by now that that's not true. There is no evidence for such a component, neither from neuro-psychological experiments, nor from theory-internal considerations. Nowadays we just go the easy way, and we think that two syntactic objects are put together to build another syntactic object, which is a set containing them. The "stronger" element gives the label to the set.

Putting two elements together to form a set containing them is called MERGE. If you put together a head X and a YP, you have a set {X, YP}. The label is given by the head (remember the very first section). So this will be an XP. Every bit of the tree is built throught Merge. We first Merge the V with its complement:



What this is saying is that we take two objects, V and NP, we put them together through Merge, and we obtain a complex syntactic object {V {V, NP}}, where the first V is called the LABEL, and it simply indicates the category of the complex object. In other words, if you put together a verb and its complement, the phrase you obtain is a VP (label, V). Very simple!

Observe that Merge does not determine the order of the constituents in the set. The order is determined externally, after syntax.

# 6 What are phi-features?

Imagine you want to have an instruction saying: insert -*a* to all feminine nouns in Italian (with some exceptions). You will have to select a set of all feminine nouns. Feminine indicates a class of syntactic objects to which the rule applies.

Features have that task: identify what some syntactic objects have in common, or identify a CLASS. Features were invented by phonologists, to identify classes of sounds that share something and are therefore subject to the same law. For instance, the class of [voiced]<sup>1</sup> consonants undergoes final devoicing in many languages, like German or Dutch. So the feature [voiced] identifies a class of consonants all showing the same phonological behavior.

In syntax, features have the same function. For instance, all finite verbs in Italian will have a person feature, i.e. they will express person (in their inflection).

Now, features are extremely complex, and not as straightforward as I am making it sound here. To understand syntax paper, you need to know the following:

Phi-features (or  $\varphi$ -features) are: **PERSON, NUMBER**, and **GENDER**, and perhaps case.  $\Phi$  is an abbreviation for functional, so  $\varphi$ -feature means functional feature. The most widely adopted feature model is the **ATTRIBUTE**: **VALUE** model. The attribute is the dimension that you are considering, like gender, or person. The value is its specification, like feminine,  $2^{nd}$ .

For instance, a verb like *mangi* ('you eat') in Italian will have the following feature specification:

 $<sup>^{1}</sup>$  If you know about features, please don't be concerned with the way this feature is indicated. This is just for the sake of understanding the argument.

(23) Mang -i ('you eat')

ROOT [person: 2; number: singular]

Note that we attach  $\phi$ -features to the inflectional part of the verb, not to the root, which is the same (more or less) for the whole paradigm. Also notice that, in Italian, finite verbs do not express gender. This means that the attribute gender will be missing from the  $\phi$ -feature set of Italian.

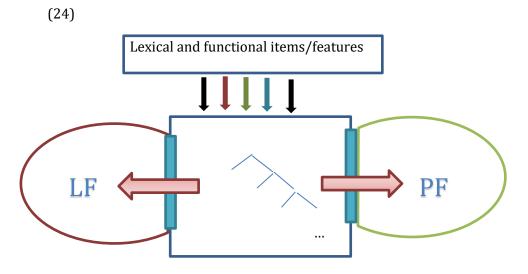
There are other ways of representing features. Instead of using gender:feminine we could say [+feminine], for instance. This is called a **BINARY FEATURE SYSTEM**. We could also just say that the word *casa* ('house') is [feminine]. If the word is masculine, the feature [feminine] will not be present. This is called a **PRIVATIVE FEATURE SYSTEM**.

We can't go more into details here. There is an endless list of readings on features. You can read the book by Harbour, Adger and Béjar (Phi features), you can read any introduction to syntax. Features are really important, as they drive syntactic computation, so you'd better familiarize with them soon!

# 7 Where is syntax?

Generative syntax is quite clear about the architecture of language it assumes. We assume that language is MODULAR, which means that it is made up of separate parts, each of which is dedicated to a subpart of the grammar. The modules of grammar are SYNTAX, LF (which stands for logical form) and PF (which stands for phonological form). The idea is that elements are introduced into syntax from the lexicon; syntax works with them, and creates a complex expression, which is legible at the interfaces.

It works more or less like this:

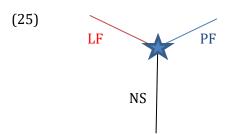


Syntactic items, like roots or features, are selected from the lexicon an put into Narrow Syntax (NS). Syntax does all it has to do with them (like magic!) and then produces a complex expression, which needs to be sent to other modules to be worked with. As you can see from the (bad) picture I made (if you have a lot of fantasy), there are two modules that syntax talks to: LF (for Logical Form, which is the semantics/pragmatics module) and PF (Phonological Form, which is the morphology/phonology module). You can see that between NS and both PF and LF there is some sort of "door", through which the expression produced by syntax needs to pass.

That passage is called "interface". You should imagine the interface between modules like the customs: if you want to pass through the customs with a passport which is not readable, you will be stopped. The same happens in grammar: if you want to pass from NS (Narrow Syntax) to PF or LF with an expression which is not READABLE AT THE INTERFACE you are going to crash. In technical terms, we say that A DERIVATION CRASHES AT THE INTERFACE IF IT IS NOT INTERPRETABLE by LF or PF.

#### 7.1 The Y-model

You will have seen the Y model: that's a neater way to represent (24). The Y-model looks as follows:



The star (which is usually not drawn like this, but serves me to identify that precise moment) is called **Transfer**, or **Spell-Out** (in older but still in use terminology) and represents the moment in which the complex expression becomes visible at the interface, it is "transferred" there (the moment the expression walks through the customs).

## 8 NP or DP?

What's the difference between NP and DP? They both represent noun phrases, but there are a couple of differences. The NP was born first, to indicate the noun phrase. DP stands for Determiner Phrase, and usually indicates a definite NP, an NP with the article, or a proper name. The two are sometimes used interchangeably, especially in the very beginning of your syntax course. Syntacticians use NP for bare noun phrases (indefinites, nouns without the article, bare plurals, etc).

In sum: if you are a starter, you can use NP and DP interchangeably. In older articles, DP is almost never used. The difference between them is that the DP refers to definite referents while NP refers to indefinites.

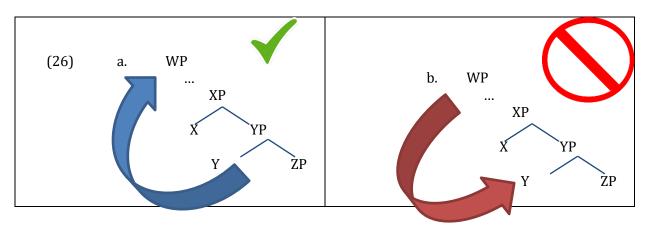
#### 9 What is movement?

We have already seen that the finite verb occupies a different position in Romance than in English. We said that the verb moves. Do syntactic objects move? They do, in the sense that the position in which they are transferred is not their original position, sometimes. Take for instance the sentence *What did John buy*? *Buy* is a transitive verb, and we know that it stays in the vP in English. The vP is the phrase where the verb and its arguments are first-merged. It constitutes

some sort of semantic unit. We saw that the subject ends in Spec, T. *What* is the object of the sentence, which means that it is first-merged with V (it is the complement of V). In the sentence, though, it precedes the subject. In fact, *wh*- elements, i.e. all those interrogative elements that start with a *wh*-, like *what*, *who*, *when*, and so on, are in the specifier of C (see \*interrogative sentences\*). Regardless of why they have to be there, they are in spec,C, which is very far from complement of V.

We say that the object has MOVED from its first-merge position, and re-merged in spec, C. Remerge is also called I-MERGE, which means internal merge, which happens when an object is taken from the syntactic derivation and remerged to another element. E-MERGE (external merge) happens instead when an object is taken from the lexicon and enters narrow syntax (remember the picture in (24).

Movement always takes place upwards, meaning that you can take an element that was already present in the sentence and merge it with an element higher up in the tree, but not the other way around. This is called the extension condition. Remember that:

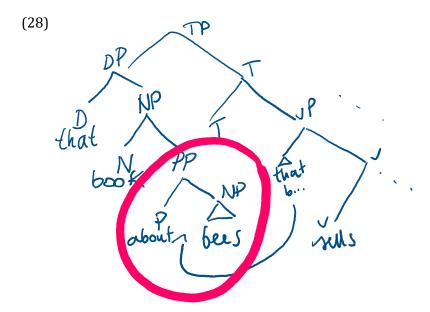


## 10 Structure and c-command

So far we have learnt how to read a tree and what it represents, but why do we need to represent sentences as trees and not as just strings of words, one after the other? That's because we know that phrases are organized HIERARCHICALLY, in sentences. There are several ways to know that. For instance, if linear order mattered more than hierarchy, we would expect the verb to agree with the phrase closest to it. This is not the case:

## (27) That book about bees sells very well

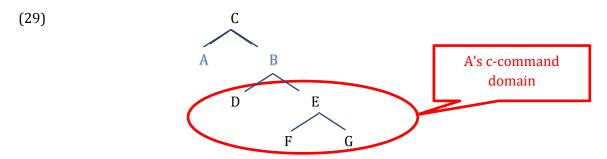
In (27), the verb *sell* is singular, and agrees with *the book*, not with *bees*, which is the NP which is closer to it. If you see the tree of this sentence it will be immediately clear that *that book* is structurally closer to the verb than *bees*:



As you can see, *about bees* is pretty embedded, so if it wanted to agree with sells it should go all the way up and then search for the verb. That book is structurally "closer" to the verb, and that's why it agrees with it. (If you are wondering whether *about bees* should be the complement of *book*: good! You're paying attention. Let's say that it is plausible, but I can't explain why here).

## 10.1 C-command

Now, we have defined measures and distances just impressionistically. It looks closer, it looks farther. That's not quite scientific is it? There is in fact a much easier way to measure distance in the tree, and see what in a relationship to what. One of the most important configurations in a tree is called C-COMMAND (for constituent command). C-command has been defined in various ways. The easiest way to identify the c-command domain of a node A is to look under A's sister.



B is A's **SISTER**: they are on the same level and share the same mother (C). All that appears BELOW B is in A's c-command domain (but not B!).

# 11 What is the Left Periphery?

A sentence usually contains other information than just subject, verb and object. In particular, some phrases can be more prominent than others (they can be focused, like in (30)), or they can be dislocated, topicalized, like in (31) for Italian, where topicalization is much more common than in English:

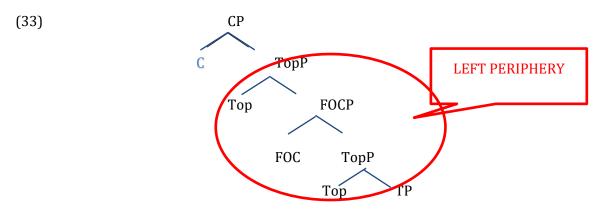
(30) JOHN did it, not Mary

(31) *John* l'ho visto ieri (John, I saw him yesterday)

Or you can have a topicalized prepositional phrase, like in

(32) With that knife, I'm not sure you can cut that meat.

These phrases are taken to appear between the CP and the TP, more or less like this:



The collection of all phrases that appear between C and T is usually referred to as the **Left Periphery** of the clause. Observe that you usually have only one focus (conventionally indicated in CAPS), but you can have more than one Topic in a sentence.

...